# **psplus**

# PS Plus 1 – Project Summary

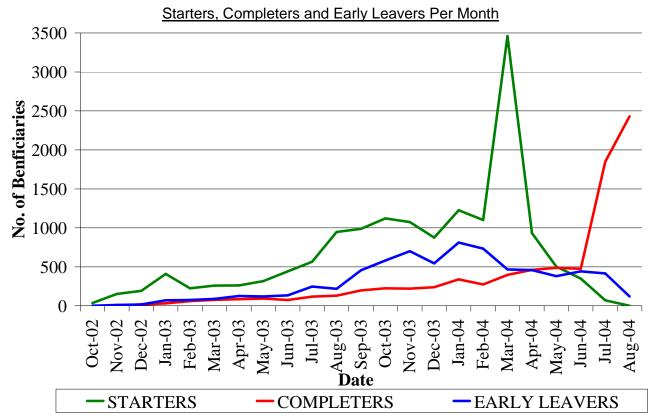
M. Musiol A. Bennett











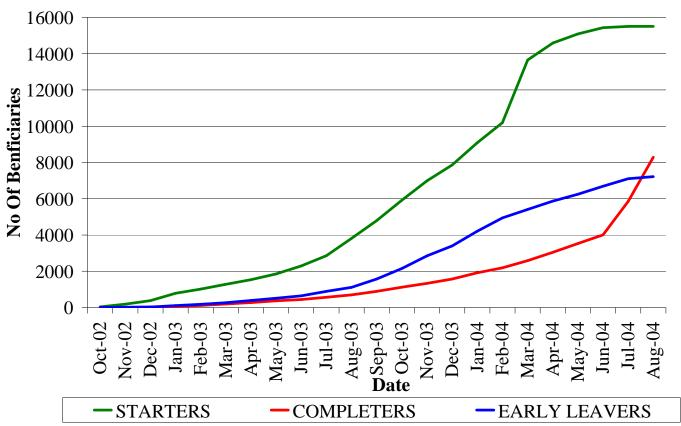
- The number of monthly starters increased steadily to approximately 1200 in February 2004, before dramatically increasing to 3500 in March 2004.
- The number of beneficiaries completing each month steadily increased to approximately 500 in June 2004. The number of completers then dramatically increased during the last two months of the project.

Research and Statistics Team PS Plus 10/10/08 Page 2 of 15









Cumulative Starters, Completers and Early Leavers

- $\circ$  15506 beneficiaries were worked with on PS Plus 1.
- Of these, 8284 completed the project upon release from custody and 7222 left the project early.

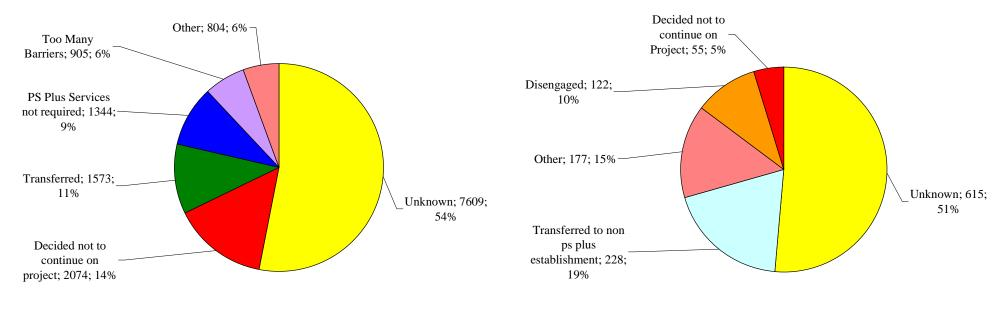
Research and Statistics Team PS Plus 10/10/08 Page 3 of 15







### **Reasons for Early Leavers**



Male Beneficiaries

**Female Beneficiaries** 

- 14% (2074) of the male beneficiaries who left the project early, and 5% (55) of the female beneficiaries who left the project early decided not to continue on PS Plus 1.
- 11% (1573) of male early leavers, and 19% (228) of female beneficiaries early leavers transferred to another non-PS Plus establishment.
- For 54% (7609) of the male beneficiaries and 51% (615) of the female beneficiaries who left early, their reason for doing so was unknown.

| Research and Statistics | Team |
|-------------------------|------|
| PS Plus                 |      |
| 10/10/08                |      |

Page 4 of 15

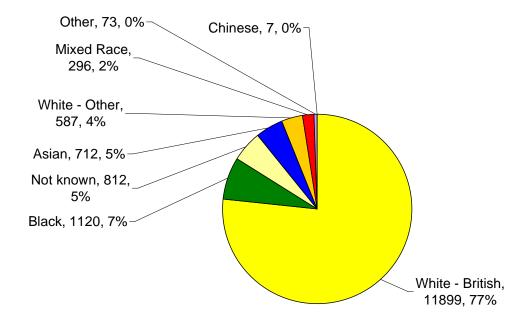






Beneficiaries Started On PS Plus 1

### Ethnic Breakdown of All Beneficiaries



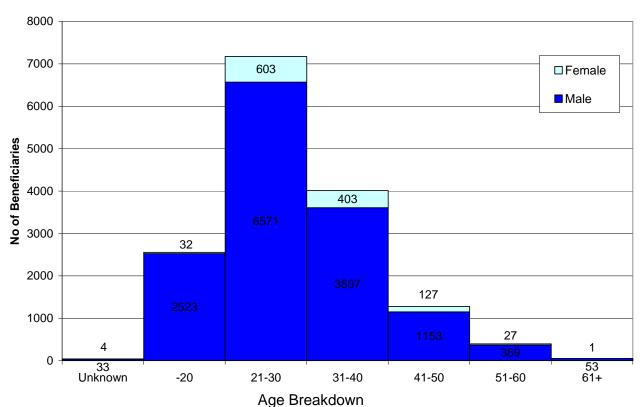
- o 77% (11899) of PS Plus 1 beneficiaries were White-British.
- 18% (2795) of beneficiaries were from ethnic minority groups.
- The ethnic origin of 812 beneficiaries was unknown.

Research and Statistics Team PS Plus 10/10/08 Page 5 of 15









# Age and Dossier Number of Beneficiaries on Starting PS Plus 1

The average (mean) age of PS Plus 1 beneficiaries on starting the project was 29 years and 7 months (29 years and 5 months for male beneficiaries and 31 years and 6 months for female beneficiaries). The average (mode) age group for

both male and female beneficiaries is 21 - 30 years old.

Research and Statistics Team PS Plus 10/10/08

0

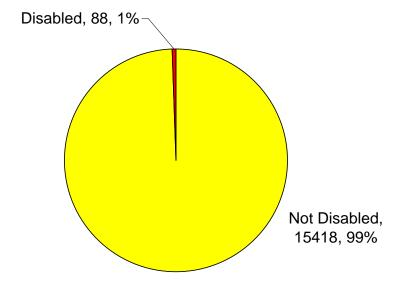
Page 6 of 15







**Disabled Beneficiaries** 



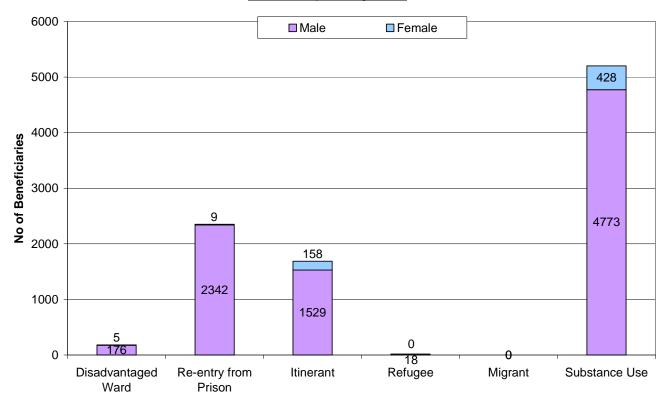
• 88 (1%) of the beneficiaries on PS Plus 1 were classified as being disabled.

Research and Statistics Team PS Plus 10/10/08 Page 7 of 15









Beneficiary Background

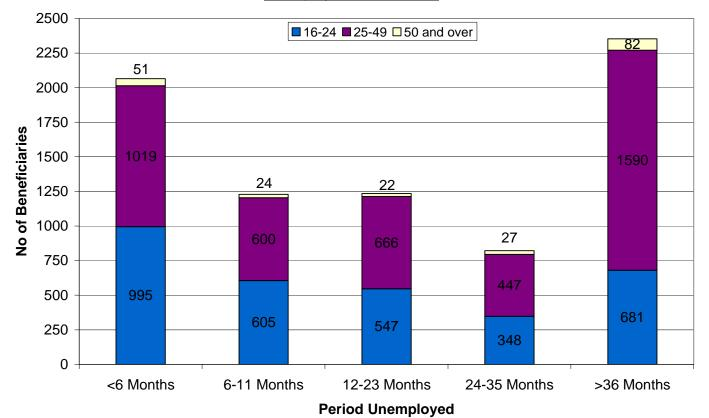
- Over 5000 of the beneficiaries on PS Plus 1 were substance users.
- o Nearly 2400 of the beneficiaries on PS Plus 1 were ex-offenders.
- Almost 1700 of the beneficiaries on PS Plus 1 had no fixed abode on joining the project (itinerant).

Research and Statistics Team PS Plus 10/10/08 Page 8 of 15









**Unemployed Beneficiaries** 

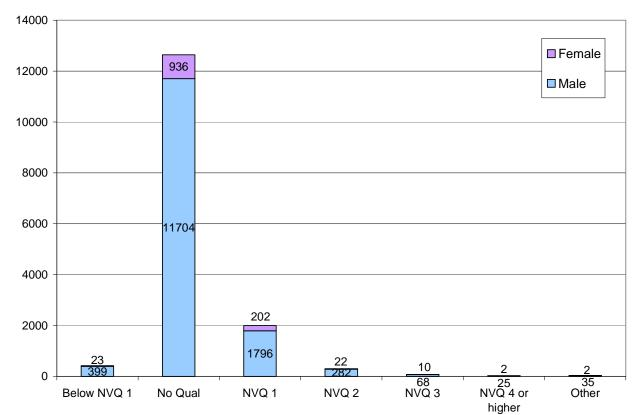
- o 7704 (50%) of beneficiaries were unemployed before starting on PS Plus 1.
- With the exception of the long-term unemployed, unemployment rates decrease as the unemployment period increases.

Research and Statistics Team PS Plus 10/10/08 Page 9 of 15









## Qualifications on Starting Project

- o 12640 (82%) of beneficiaries had no formal qualifications on starting PS Plus 1.
- o 2140 (14%) of beneficiaries started the project with an NVQ equivalent qualification.

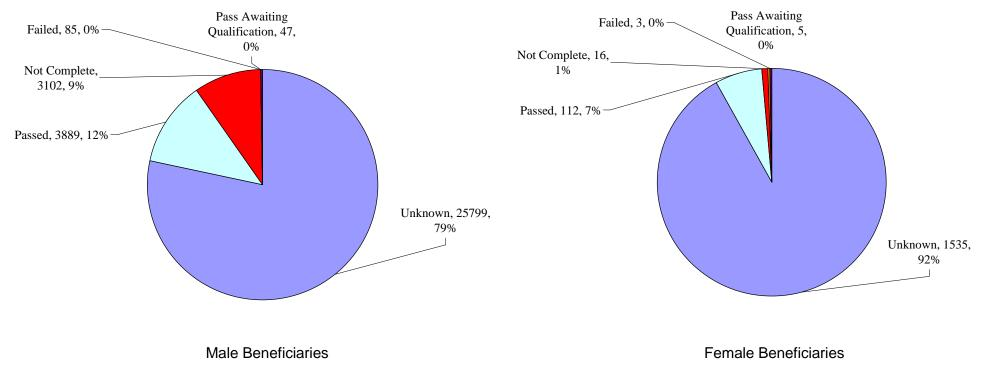
Research and Statistics Team PS Plus 10/10/08 Page 10 of 15







# Examinations Passed by Beneficiaries



- The results for 25799 (79%) of exams for male beneficiaries, and 1535 (92%) of exams for female beneficiaries were unknown.
- o 3936 (12%) of male beneficiaries passed their exams, while 117 (7%) of female beneficiaries passed their exams.
- o Just 88 beneficiaries failed an exam.

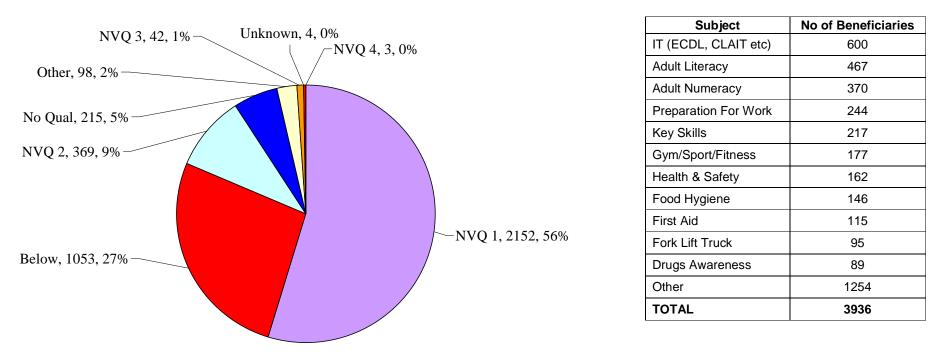
| Research and Statistics Team |  |
|------------------------------|--|
| PS Plus                      |  |
| 10/10/08                     |  |

Page 11 of 15









- o 2566 NVQ levels 1, 2, 3 and 4 have been gained by male beneficiaries on PS Plus 1.
- o 837 adult literacy and numeracy courses have been passed by male beneficiaries on PS Plus 1.
- o 600 male beneficiaries passed a course in computing.

| Research and Statistics Team |
|------------------------------|
| PS Plus                      |
| 10/10/08                     |

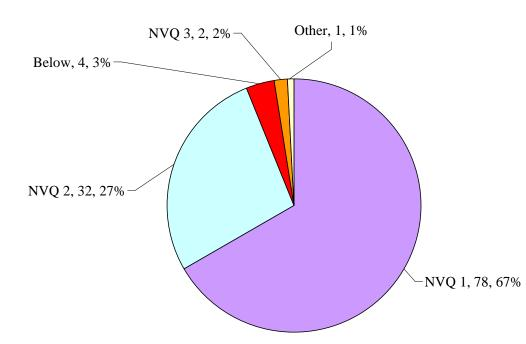
psPLUS

Page 12 of 15





### NVQ Equivalence for Passed Subjects - Female Beneficiaries



| Subject                | No of Beneficiaries |
|------------------------|---------------------|
| IT (ECDL, CLAIT etc)   | 34                  |
| Adult Literacy         | 30                  |
| Adult Numeracy         | 14                  |
| Fork Lift Truck        | 11                  |
| Other                  | 8                   |
| Key Skills             | 7                   |
| Painting & Decorating  | 4                   |
| Hairdressing           | 3                   |
| English                | 2                   |
| Food Hygiene           | 2                   |
| Social And Life Skills | 2                   |
| TOTAL                  | 117                 |

o 112 NVQ levels 1, 2 and 3 have been gained by female beneficiaries on PS Plus 1.

• 44 adult literacy and numeracy courses have been passed by female beneficiaries on PS Plus 1.

o 34 female beneficiaries passed a course in computing.

| Research and Statistics Team |
|------------------------------|
| PS Plus                      |
| 10/10/08                     |

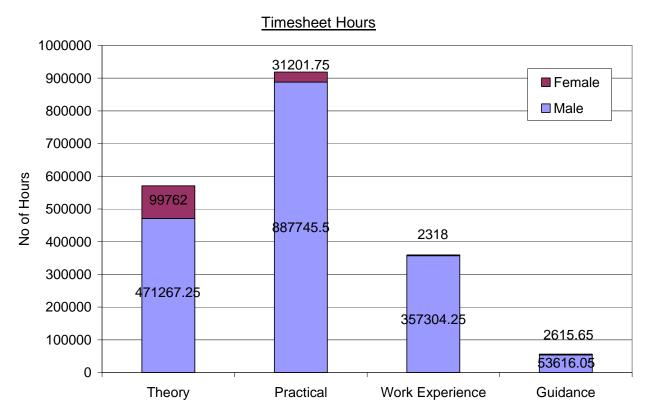
psPLUS

Page 13 of 15









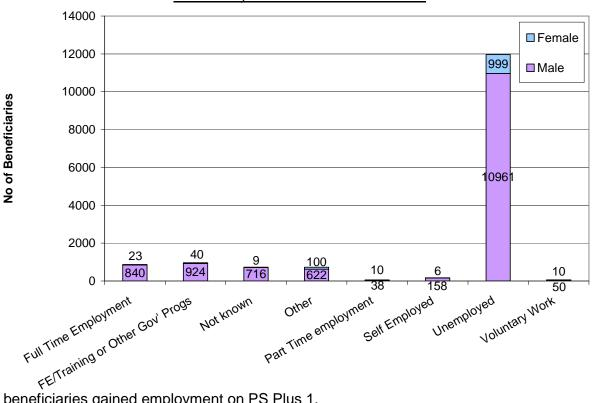
- 1,905,830 hours were collected from beneficiaries on PS Plus 1. 135,897 hours (7%) were accrued by female beneficiaries and 1,769,933 hours (93%) by male beneficiaries.
- 73% of the hours collected by female beneficiaries were for theory, while 50% of the hours collected by male beneficiaries were for practical activities.

Research and Statistics Team PS Plus 10/10/08 Page 14 of 15









Beneficiary Destinations on PS Plus 1

- 1135 (7%) beneficiaries gained employment on PS Plus 1. 0
- 964 (6%) beneficiaries entered further education/training or another government programme after leaving the project. 0
- 11960 (77%) of beneficiaries left PS Plus 1 without employment or training. However, many gained qualifications or soft 0 outcomes and nevertheless further improved their employability in preparation for release.

Research and Statistics Team PS Plus 10/10/08

Page 15 of 15

